


# User's Manual

# Pull & Learn Lion™



#### Dear Parent:

Ever notice the look on your baby's face when they learn something new through their own discovery? These self-accomplished moments are a parent's greatest reward. To help fulfill them, **VTech®** created the **Infant Learning** series of toys.

These unique interactive learning toys directly respond to what children do naturally – play! Using innovative technology, these toys react to baby's interactions, making each play experience fun and unique as they learn age-appropriate concepts like first words, numbers, shapes, colors and music. More importantly, VTech®'s Infant Learning toys develop baby's mental and physical abilities by inspiring, engaging and teaching.

At VTech\*, we know that a child has the ability to do great things. That's why all of our electronic learning products are uniquely designed to develop a child's mind and allow them to learn to the best of their ability. We thank you for trusting VTech\* with the important job of helping your child learn and grow!

Sincerely,

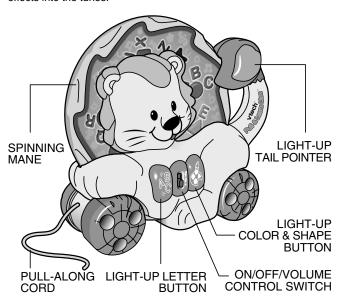
Your Friends at VTech®

To learn more about **Infant Learning** and other **VTech®** toys, visit www.vtechkids.com

## INTRODUCTION

Thank you for purchasing the VTech® Pull & Learn Lion™ learning toy.

The VTech® Pull & Learn Lion™ is the purrrfect way to learn. Press the light-up mode selector buttons and spin the lion's mane to learn the alphabet, colors, shapes, body parts and hear fun melodies! Watch the lion's head wobble from side to side as the disk is spun and the light-up tail flashes along with the responses to delight and entertain. Pull the lion along to hear an inviting song, melodies and jam sound effects into the tunes!



# **INCLUDED IN THIS PACKAGE**

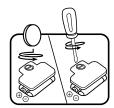
- One VTech® Pull & Learn Lion™ learning toy
- One instruction manual

WARNING: All packing materials, such as tape, plastic sheets, wire ties and tags are not part of this toy, and should be discarded for your child's safety.

# **GETTING STARTED**

### **BATTERY INSTALLATION**

- 1. Make sure the unit is turned OFF.
- Locate the battery cover on the bottom of the unit. Use a coin or screwdriver to loosen the screw.
- Install 2 new 'AA' batteries following the diagram inside the battery box (The use of new alkaline batteries is recommended for maximum performance).
- Replace the battery cover and tighten the screw to secure.



### **BATTERY NOTICE**

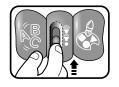
- Install batteries correctly observing the polarity (+, -) signs to avoid leakage.
- · Do not mix old and new batteries.
- Do not mix batteries of different types: alkaline, standard (carbonzinc) or rechargeable (nickel-cadmium).
- Remove the batteries from the equipment when the unit will not be used for an extended period of time.

- Always remove exhausted batteries from the equipment.
- Do not dispose of batteries in fire.
- Do not attempt to recharge ordinary batteries.
- The supply terminals are not to be short-circuited.
- Only batteries of the same and equivalent type as recommended are to be used.

WE DO NOT RECOMMEND THE USE OF RECHARGEABLE BATTERIES.

# **PRODUCT FEATURES**

1. ON/OFF/VOLUME CONTROL SWITCH
To turn the unit ON, slide the ON/OFF/
VOLUME CONTROL SWITCH to the
LOW VOLUME (♠)) or HIGH VOLUME
(♠)) position. To turn the unit OFF,
slide the ON/OFF/VOLUME CONTROL
SWITCH to the OFF (♠) position.



#### 2. MODES OF PLAY

The 3 modes of play include letters, colors & shapes and music. To select a mode of play, press the light-up letter button or the light-up color & shape button. If a mode is not selected, the unit will default to the music mode.



#### 3. AUTOMATIC SHUT-OFF

To preserve battery life, the VTech® Pull & Learn Lion™ learning toy will automatically power-down after approximately 45 seconds without input. The unit can be turned on again by spinning the mane, rolling the wheels or by pressing the mode keys.

## **ACTIVITIES**

 Slide the on/off/volume control switch to turn the unit on. You will hear a friendly lion roaring sound, a fun phrase and a song. The lights will flash with the sounds.



Spin the lion's mane to hear letters, colors and shapes, sounds or short tunes depending on the mode of play that has been selected. In the music mode, when a melody is playing and the mane is spun or the lion is rolled, a variety of fun sounds will play over the melody. The lights will flash with the sounds.



Roll the lion to hear a song and a variety
of cheerful melodies. When a melody
is playing and the lion is rolled, sound
effects will play over the melody randomly.
The lights will flash with the sounds.



5. If there is no input to the unit after approximately 15 seconds, you will hear a phrase or a sound effect depending on the mode of play. After another 15 seconds if there is still no input, the unit will ask a random question. If there continues to be no input to the unit, it will automatically power-down.

## **MELODY LIST**

- 1. The Lion Sleeps Tonight
- 2. Animal Fair
- 3. Daring Young Man on the Flying Trapeze
- 4. The Entertainer
- 5. For He's a Jolly Good Fellow
- 6. Alphabet Song
- 7. If You're Happy and You Know It
- 8. Looby Loo
- 9. Skip To My Lou

## **SUNG SONG LYRICS** (to the tune of Good Night Ladies)

Let's learn colors.

Let's learn shapes.

Let's learn letters.

It's fun to learn new things!

## **CARE & MAINTENANCE**

- 1. Keep the unit clean by wiping it with a slightly damp cloth.
- Keep the unit out of direct sunlight and away from any direct heat source.
- Remove the batteries when the unit will not be in use for an extended period of time.
- Do not drop the unit on hard surfaces and do not expose the unit to moisture or water.

## **TROUBLESHOOTING**

If for some reason the program/activity stops working or malfunctions, please follow these steps:

- 1. Please turn the unit OFF.
- 2. Interrupt the power supply by removing the batteries.
- 3. Let the unit stand for a few minutes, then replace the batteries.
- 4. Turn the unit **ON**. The unit will now be ready to play again.
- If the product still does not work, replace with an entire set of new batteries.

If the problem persists, please call our Consumer Services Department at 1-800-521-2010 in the U.S. or 1-877-352-8697 in Canada, and a service representative will be happy to help you.

For information on this product's warranty, please call **VTech®** at 1-800-521-2010 in the U.S. or 1-877-352-8697 in Canada.

#### IMPORTANT NOTE:

Creating and developing Infant Learning products is accompanied by a responsibility that we at VTech® take very seriously. We make every effort to ensure the accuracy of the information, which forms the value of our products. However, errors sometimes can occur. It is important for you to know that we stand behind our products and encourage you to call our Consumer Services Department at 1-800-521-2010 in the U.S., or 1-877-352-8697 in Canada, with any problems and/or suggestions that you might have. A service representative will be happy to help you.

#### Note:

This equipment has been tested and found to comply with the limits for a Class B digital device, pursuant to Part 15 of the FCC Rules. These limits are designed to provide reasonable protection against harmful interference in a residential installation. This equipment generates, uses and can radiate radio frequency energy and, if not installed and used in accordance with the instructions, may cause harmful interference to radio communications. However, there is no guarantee that interference will not occur in a particular installation. If this equipment does cause harmful interference to radio or television reception, which can be determined by turning the equipment off and on, the user is encouraged to try to correct the interference by one or more of the following measures:

- · Reorient or relocate the receiving antenna
- Increase the separation between the equipment and receiver
- Connect the equipment into an outlet on a circuit different from that to which the receiver is connected
- Consult the dealer or an experienced radio/TV technician for help

THIS DEVICE COMPLIES WITH PART 15 OF THE FCC RULES. OPERATION IS SUBJECT TO THE FOLLOWING TWO CONDITIONS: (1) THIS DEVICE MAY NOT CAUSE HARMFUL INTERFERENCE, AND (2) THIS DEVICE MUST ACCEPT ANY INTERFERENCE RECEIVED, INCLUDING INTERFERENCE THAT MAY CAUSE UNDESIRED OPERATION.

THIS CLASS B DIGITAL APPARATUS COMPLIES WITH CANADIAN ICES-003.

CET APPAREIL NUMÉRIQUE DE LA CLASSE B EST CONFORME À LA NORME NMB-003 DU CANADA.

Caution: changes or modifications not expressly approved by the party responsible for compliance could void the user's authority to operate the equipment.